

## Intelligent Fund Management, LLC

Progress Report July 26, 2023

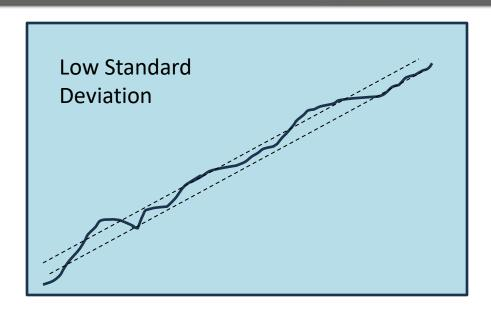


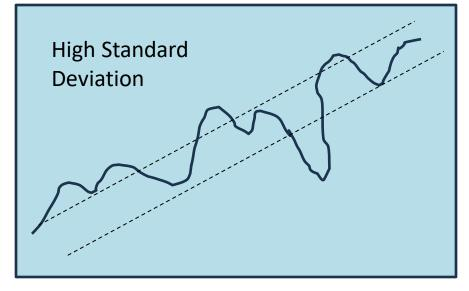
### Standard Deviation Filter

In this spreadsheet, we added **Standard Deviation of Returns** as a Filter to determine which Portfolios can be traded each week.

We can vary the Filter to reach Aggressive, Growth, or Retirement Goals.

For these tests, we also added a third, randomly selected group of Portfolios.





## "Aggressive"

#### No Max Standard Deviation

Equity \$:	\$554,160.41	MDD Date:
MDD	-21.29%	4/11/20
CAGR	38.32%	
CALMAR	1.80	

Equity \$:	\$1,139,721.05	MDD Date:
MDD	-16.25%	3/28/20
CAGR	58.58%	
CALMAR	3.60	

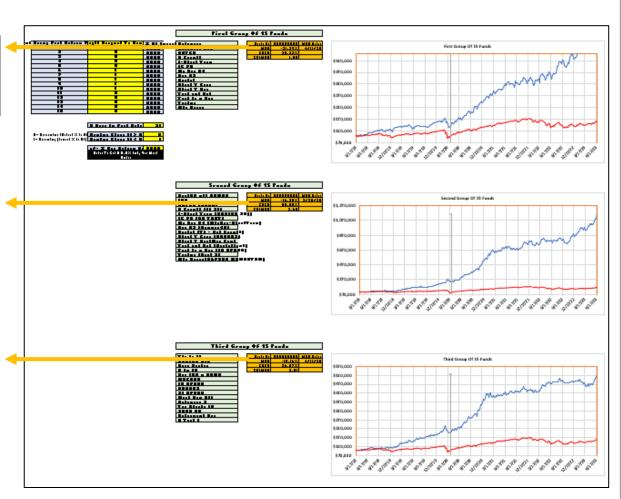
Equity \$:	\$518,129.45	MDD Date:
MDD	-18.16%	4/11/20
CAGR	36.57%	
CALMAR	2.01	

Average:

MDD: 18.57%

CAGR: 44.50%

**CALMAR: 2.47** 



**Excellent Return with High Draw Down** 

## "Growth"

#### Max Standard Deviation = 5%

Equity \$:	\$369,136.31	MDD Date:
MDD	-9.83%	10/22/22
CAGR	28.08%	
CALMAR	2.85	

Equity \$:	\$423,655.77	MDD Date:
MDD	-8.12%	10/5/19
CAGR	31.46%	
CALMAR	3.88	

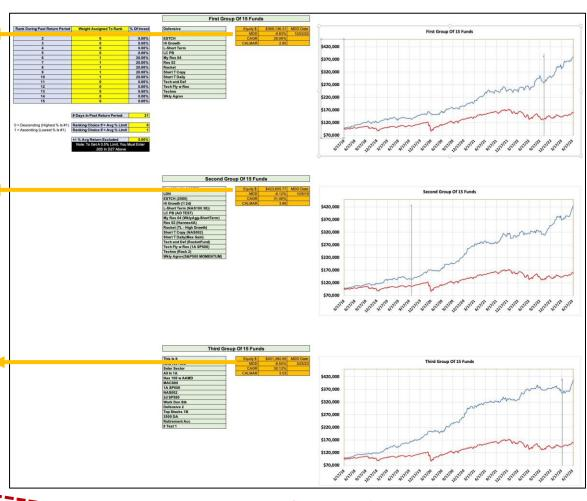
Equity \$:	\$401,360.85	MDD Date:
MDD	-8.54%	3/25/23
CAGR	30.12%	
CALMAR	3.53	

Average:

MDD: 8.83%

CAGR: 29.89%

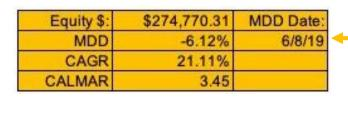
**CALMAR: 3.42** 



Great Return with Medium Draw Down

### "Retirement"

#### Max Standard Deviation = 3%



Equity \$:	\$256,207.39	MDD Date:
MDD	-5.07%	9/21/19
CAGR	19.51%	
CALMAR	3.85	

Equity \$:	\$246,399.25	MDD Date:
MDD	-6.14%	3/18/23
CAGR	18.63%	
CALMAR	3.03	

Average:

MDD: 5.78%

CAGR: 19.75%

CALMAR: 3.44





# **Omni**Funds

**Because Returns Matter.** 





# **Omni**Funds

